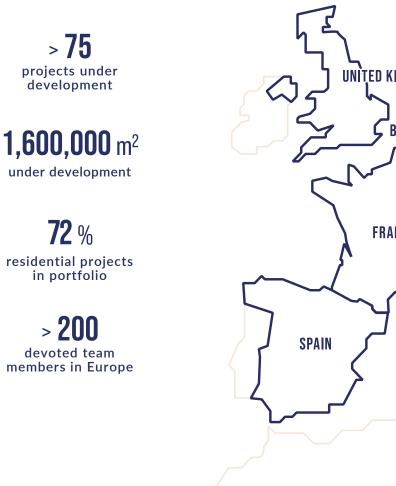
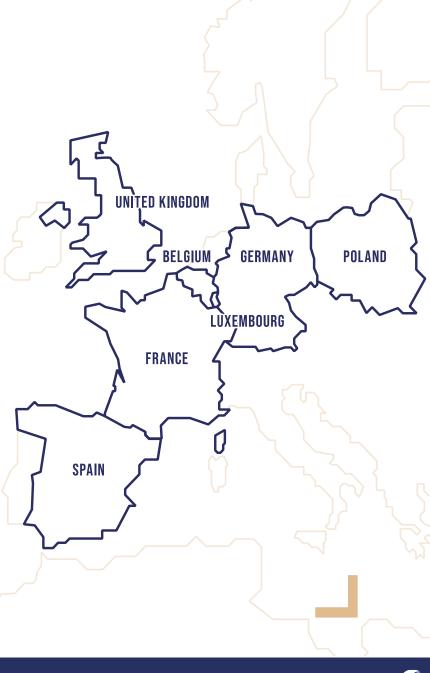




As experts in high-quality real estate projects in major European cities, we create attractive urban environments that meet clients' expectations and the needs of today and tomorrow. With more than 150 years of experience, we dare to claim we have the agility to invest and the drive to improve living and working environments.








SUMMARY

01 MACRO-ECONOMIC ENVIRONMENT
02 HIGHLIGHTS
03 PORTFOLIO REVIEW
04 FINANCIAL PERFORMANCE
05 OUTLOOK



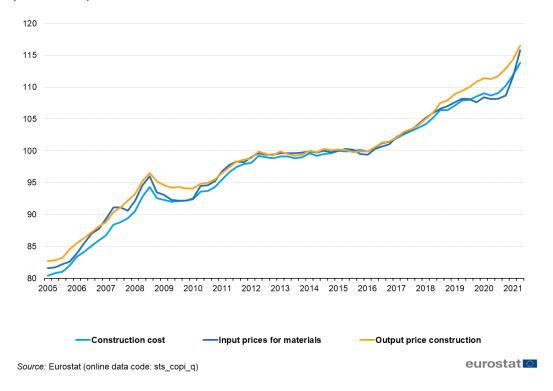




Construction cost inflation

EU CONSTRUCTION PRICES AND COSTS 2005 – 2021, UNADJUSTED DATA

(2015 = 100)



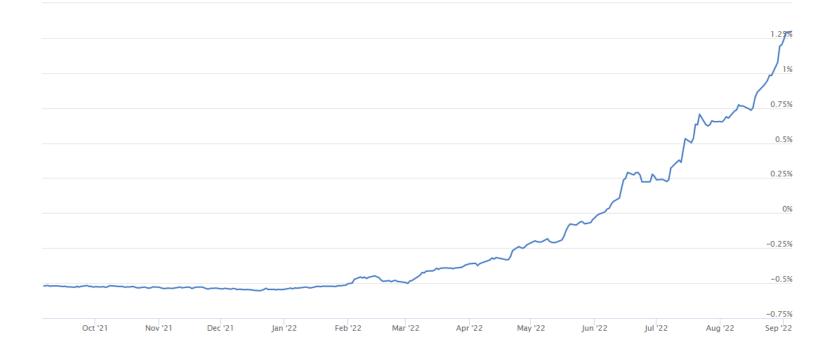
- Sharp rise in construction costs of about +15% y-o-y expected end 2022; following strong increase since 2020; with important differences between countries
- Construction and launch delays
- Large share of pre-agreed fixed construction contracts mitigate the impact
- Overall margins remain protected

5



Rising interest rates

EURIBOR 6 MONTHS Y-O-Y



Increasing interest rates are impacting:

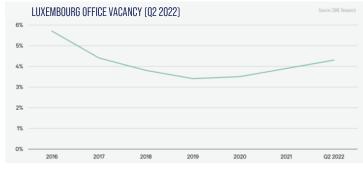
- Housing affordability with softening of demand
- Investment markets with reduced liquidity on capital markets during Q2 2022
- Rising project financing costs

6



Mitigated by solid markets







Drivers in Brussels:

- Limited availability of Grade A assets, certainly in CBD where Immobel mainly operates
- Inflation-hedged leases in a market with scarce quality real assets continue to attract interest



Drivers in Luxembourg:

- Limited availability, despite slightly higher office vacancy from new development completions with availabilities
- Overall strong letting market and supply and demand dynamics are supporting rental values

PRIME OFFICE INVESTMENT YIELDS 6.50 6.00 5.50 5.00 4.50 4.00 3.50 3.00 2.50 2.00 2012 2013 2014 Q2 202 uxembourg Cit I ondon - Centra



Drivers in Paris:

• Sustained rental market, supporting prime rental levels

7




Resilient business model

 Despite the macro-economic backdrop, Immobel is well positioned in its EU residential and office markets

Key business drivers:

- Main office projects located in EU cities with low supply of Grade A sustainable office space, with increasing rents, remaining attractive to investors and end users
- High-quality residential products in higher market segment remaining attractive in most key cities despite softening of demand







RESILIENT BUSINESS MODEL

Challenging market



- Consolidation of position as leading real-estate developer by acquiring a project in Brussels (BE) and Berlin (DE)
- Binding agreement reached to redevelop the Proximus headquarters (120,000 m²) in Brussels (BE)
- Sale of The Woods offices (10,000 m²), in Hoeilaart (Flemish Brabant, BE) to a Belgian Family Office
- Launch of the commercialization of O'SEA phase 3 (Ostend, BE), Slachthuis (Antwerp, BE), Lalys (Astene, BE), Fort d'Aubervilier (FR) and Liewen (Mamer, LUX)
- Immobel Capital Partners acquired an office park in Leeds (UK)
- Immobel Capital Partners team took shape in H1 2022, quickly establishing a diverse senior team, steeped in the European real estate space and with an outstanding track record



- Final permits obtained for a sales value of EUR 292 million in H1 2022
- Increase in Gross Development Value (GDV) to EUR 6.2 billion
- Net profit Group share EUR 9.1 million
- Operating income of EUR 130.8 million
- EBITDA of EUR 16.6 million
- Issuance of EUR 125 million green bond
- Strong balance sheet with debt ratio of 56.0% and cash position of EUR 263.6 million



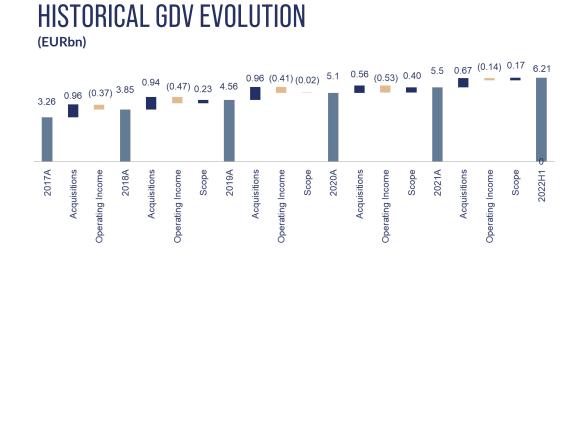
AI 2022 PORTFOLIO OVERVIEW




12

ACQUISITIONS AND INVESTMENTS

Focusing on margins and operational efficiency



Project	Country	Туре	Immobel / 3 rd party	Gross SQM	
Proximus	BE	Mixed	Immobel	118 000	
Issy Les Moulineaux	FRA	Residential	Immobel	4 325	
Nanterre	FRA	Residential	Immobel	4 269	
Bondy	FRA	Residential	Immobel	5 300	

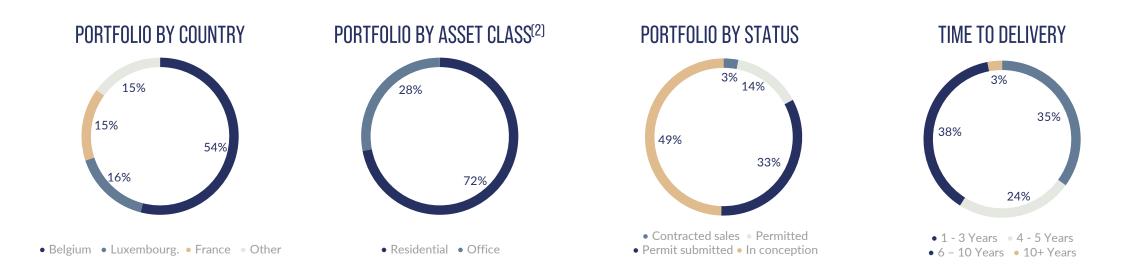




13

PORTFOLIO STRATEGY

EUR2.0 bn of projects, 4,155 residential units and 7 office projects





PROJECT PIPELINE

Divers quality pipeline

	Project	Country	Туре	Gross m ²	GDV (EURm) ⁽¹⁾	% sold/rented ⁽²⁾	2022E	2023E	2024E+
	Central Point	POL	Office	28 000	N/A ⁽³⁾	0%/55%			
operation	Erpent	BEL	Residential	19 000	23.9	93%			
	Multi	BEL	Office	46 000	N/A ⁽³⁾	0%/100%			
	Eden	GER	Residential	20 000	182.7	65%			
	Commerce 46	BEL	Office	14 000	N/A ⁽³⁾	100% / 100%			
	O'Sea Phase 2	BEL	Residential	24 000	88.1	64%			
bera	M1	LUX	Residential	36 000	75.2	99%			
in op	5 Sapins	BEL	Residential	9 000	22.9	95%			
	Granaria Phase 2	POL	Residential	62 000	140.7	100%			
projects	Canal	LUX	Residential	6 000	40.2	70%			
	Bussy St Georges	FRA	Residential	7 000	64.2	54%			
Key	St Roch	BEL	Residential	32 000	110.9	21%			
-	t Park	BEL	Residential	29 000	70.7	0%			
	O'Sea Phase 3	BEL	Residential	24 000	104.6	14%			
	Saint-Antoine	FRA	Office	5 000	N/A ⁽³⁾	0%			
	Slachthuissite - School	BEL	Office	23 000	N/A ⁽³⁾	100% / N/A			
	Mamer	LUX	Residential	14 000	83.5	0%			
						Permit Status			
	Pantin	FRA	Office	3 000	N/A ⁽³⁾	•			
ğ	RAC 4	BEL	Mixed	60 000	90.5	••			
JChe	Buttes Chaumont	FRA	Residential	5 000	39.4	•			
launched	Eghezée Nozilles	BEL	Residential	30 000	69.6	•			
þe	Abitare	LUX	Residential	8 000	57.9	•			
to	Slachthuissite - fase 1	BEL	Residential	139 000	163.2	••			
ects	Оху	BEL	Mixed	70 000	180.9	•			
projects	Polvermillen	LUX	Residential	27 000	216.4	٠			
Key p	Isala	BEL	Office	34 000	N/A ⁽³⁾	٠			
ž	Marbella	SP	Mixed	73 000	596.1	٠			
	Proximus	BEL	Mixed	118 000	N/A ⁽³⁾	•			

Note(s): Most financials refer to internal view published in annual reports/ half year reports; (1) Immobel share; (2) Weighted based on gross m2 per project phase; (3) For confidentiality reasons office projects' GDVs are not shown Source(s): Company information

Section 3 PORTFOLIO OVERVIEW

PROJECT CASE STUDY

Transformation of the PROXIMUS-TOWERS into a livable, future-oriented, and inclusive place

- Permit introduced in June 2022
- 100% office-oriented towers to be transformed into a residential tower and an office tower for Proximus
- ±120,000 m2 (currently ±100,000 m²) The design envisages 300 residential units and 93 student rooms
- Reconnecting the site with city life and the neighborhood by moving back the base of the towers and creating >2,250 m² of additional space for the neighborhood
- Sustainable and future proof design
 - 75% of the existing structure retained to reduce the use of new materials and the carbon footprint
 - o Geothermal energy
 - $\circ~$ Innovative system for the storage and reuse of this rainwater





The architectural team consists of Neutelings Riedijk Architects and Jaspers Eyers.

After an architectural competition for the residential part, Immobel, Proximus and the Brussels Master Architect (Bouwmeester / Maître architecte) selected additional architects, being a2o, MULTIPLE and Koen Van Syngel who joined the team.

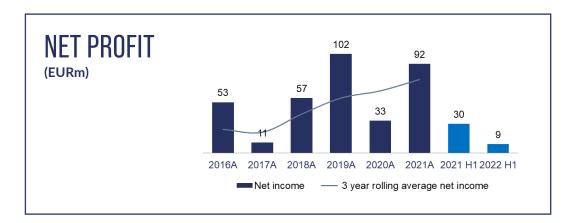




17

KEY FINANCIALS

Anticipated decline in Net profit mainly due to residential permitting delays in the past years





- Anticipated decline in revenues and earnings due to:
 - $\circ\;$ Residential permitting delays over the past few years
 - $\circ~$ Costs associated with the launch of Immobel Capital Partners
 - $\circ~$ Operational loss for the French subsidiary
- Further impacted by current marco-economic headwinds



P&L

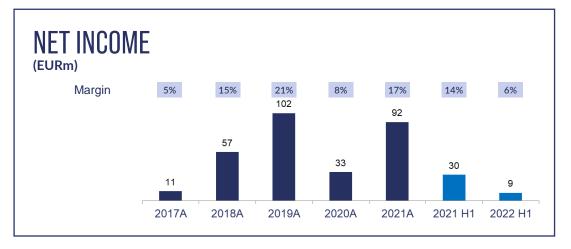
18

Margin overall protected





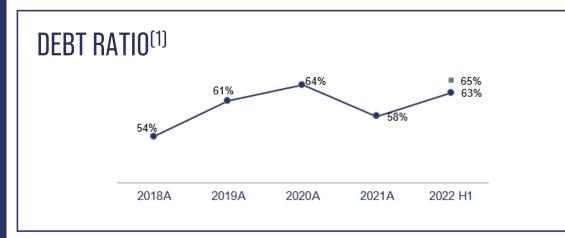


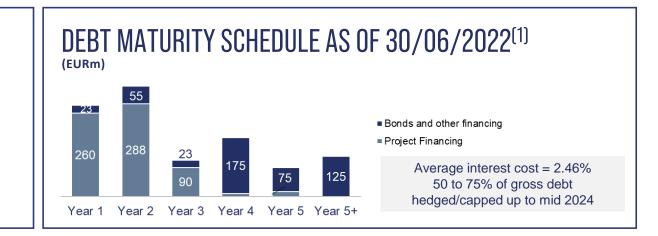


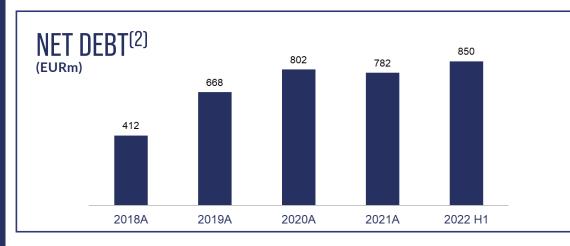


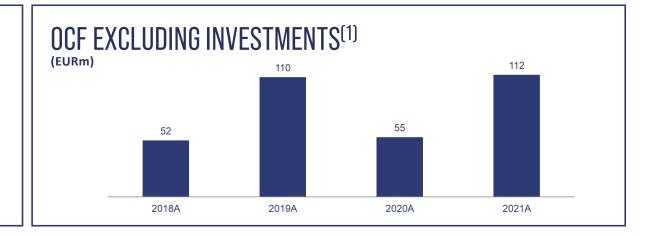
BALANCE SHEET AND OPERATING CASH FLOWS

Strong balance sheet







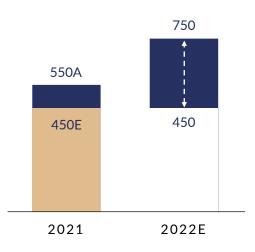






OUTLOOK Dividend policy confirmed at this stage

OPERATING INCOME GUIDANCE (EURm)



- Unfavorable marcoeconomic environment influences the figures
- Driven by a deteriorating macro-economic environment the likelihood of achieving the higher end of the operating income guidance is reducing
- At this stage, Immobel does not foresee to deviate from its dividend policy

"In these very uncertain economic as well as geopolitical times, we will focus on the consolidation of our markets and on operational efficiency. Nevertheless, we are well positioned to create shareholder value, benefiting from our strong balance sheet and unique knowledge of our markets." Comments Marnix Galle, Executive Chair of Immobel Group.

Thank you

Definitions

Gross development value	 Sales value or gross development value: total expected future turnover (Group share) of a project or all projects in the current portfolio (including projects subject to conditions precedent for which the management judges there is a high likelyhood of closing).
External view	 Official IFRS reported figures of the company
Internal view	 External view figures before the application of IFRS 11
Inventory	 Inventory refers to Investment property, investments in joint ventures and associates, advances to joint ventures and associates, Inventories and Contract assets.
Operating cash flow excluding investments	 Cash margin + project management fees – overhead costs
Debt ratio	 Net debt / (net debt+equity-goodwill)

Disclaimer

By attending the meeting where this presentation is made, or by receiving and/or reading the presentation slides, you agree to be bound by the following limitations:

This presentation is provided only for general information purposes about IMMOBEL NV ("IMMOBEL") and its activities. This presentation is incomplete without reference to, and should be assessed solely in conjunction with, the oral briefing provided by IMMOBEL, if any. For purposes of the following disclaimers, references to this "presentation" shall mean this presentation pack and shall be deemed to include references to the related speeches made by or to be made by the presenters, any questions and answers in relation thereto and any other related oral or written communications, and references to the "IMMOBEL Group" shall mean a reference to IMMOBEL, any of its respective shareholders, subsidiaries or affiliates, and any of their respective directors, officers, employees or agents.

This presentation is strictly privileged and confidential. It is intended only for the exclusive use by its intended addressees and may not be reproduced, retransmitted or further distributed to the press or any other person or published, in whole or in part, for any purpose.

This presentation is given as at the date hereof, is based on information available to IMMOBEL as at the date hereof and is subject to change without notice. Although IMMOBEL uses reasonable care to present information which is up-to-date to the best of IMMOBEL's knowledge, this presentation may be based on data and information that may no longer be current and on estimates and forecasts that may involve highly subjective assessments. It should be understood that subsequent developments may affect this presentation and that IMMOBEL does not undertake to provide any additional information, to update any of the information or conclusions included herein or to correct any inaccuracies which may become apparent. No reliance may be placed for any purposes whatsoever on the information contained in this presentation or on its adequacy, accuracy, completeness or correctness. Accordingly, no member of the IMMOBEL Group nor any other person makes a representation or warranty, express or implied, as to the adequacy, accuracy, completeness or correctness of the information or opinions contained in this presentation.

The statements included in this presentation are neither reported results nor other historical information. These statements have not been audited or reviewed by the auditors of IMMOBEL. These statements are not provided to serve as the basis for any evaluation of IMMOBEL, and cannot be binding and/or enforceable against any member of the IMMOBEL Group.

This presentation may also contain forward-looking statements. Any forward-looking statement involves known and unknown risks, uncertainties and other factors which may cause IMMOBEL's actual results, performance or achievements to be materially different from any future results, performance or achievements expressed or implied by such forward-looking statements. The forward-looking statements are subject to assumptions, risks and uncertainties which are difficult or impossible to predict and can be beyond IMMOBEL's control. No member of the IMMOBEL Group nor any other person intends, or has any duty or obligation, to supplement, amend, update or revise any of the forward-looking statements in this presentation.

This presentation does not constitute or form part of, and should not be construed as, an offer or invitation to sell, or any solicitation of an offer to buy, acquire or subscribe for, any securities in any jurisdiction or an inducement to enter into investment activity. No part of this presentation, nor the fact of its distribution, shall form the basis of, or be relied on in connection with, any contract, commitment or investment decision whatsoever.

No member of the IMMOBEL Group nor any other person accepts any liability whatsoever for any consequences arising from, or related to, any use or interpretation of this presentation or its contents (or the absence thereof) or any reliance on the information set out in this presentation or otherwise arising in connection therewith.

The distribution of this presentation in certain jurisdictions may be restricted by law, and persons into whose possession this presentation comes should inform themselves about, and observe, any such restrictions. Any failure to comply with any of these restrictions may constitute a violation of applicable securities laws.